<-- Additional Phonics Section at the beginning of books A & B



Dear Parent.

We are about to begin our first spelling unit containing four weekly lessons. A set of seven words plus three challenge words will be studied each week. All the words will be reviewed in the fifth week. Values based on the Scriptures listed below will be taught in each lesson.

L	esson 1	Lesson 2	Lesson 3	Lesson 4				
	an							
	man							
	ran							
	can							
	cat	Deventeries						
	at	Remaining Word Lists from this Section Available in Purchased Copy.						
	dad							
分	thank							
\mathbf{A}	add							
分	ask							



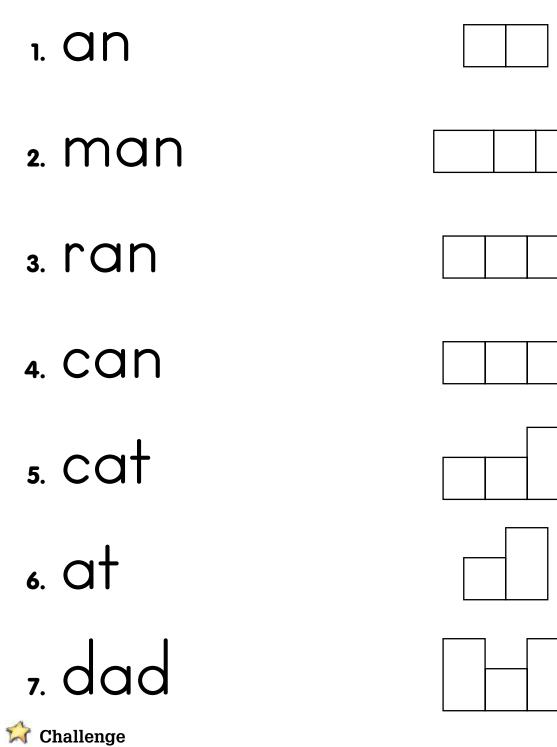
Scripture

Psalm 136:1

B Word Shapes

Name

Write each word in the correct word shape boxes. Next, in the word shape boxes, color the letter that spells the sound of **/a/** in each word. Circle the words that begin with the sound of **/a/**.



Draw the correct word shape boxes around each word.



add



Lesson

1



Name

Circle a cookie for each word you spell correctly.



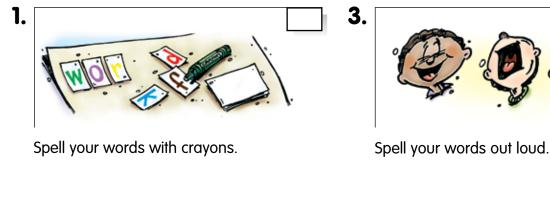
D Other Word Forms


Using the words below, follow the instructions given by your teacher.

added	daddy
adding	men
asked	run
asking	running
cans	thankful
cats	thanks

Fun Ways to Spell Ε

Initial the box of each activity you finish.





Spell your words in wet sand.


Lesson

F Word Scramble

Name

Unscramble the letters to make a spelling word. Write the word on the line.

Lesson



	Word	Bank			
	an	ran	cat	dad	😭 add
74	man	can	at	😭 thank	😭 ask



I Game

Name

Beth left her spelling book in the truck. Lead the way by moving one space each time you or your team spells a word correctly from this week's word list.



Remember : God is good. He loves us even when we're not lovable.

J Journaling

76

In your journal, finish this thank-you letter to God: **Dear God, Thanks for** _____. **Love,** _____ (Remember to sign your name!)



Lesson

1