



2nd Grade | Unit 1



THE LIVING AND NONLIVING SCIENCE 201

	Introduction 4	
1.	God Made Living and Nonliving Objects	6
	First and Second Day: Day, Night, and Heaven 7 Third Day: Earth and Sea 8 Third Day: Living Plants 9 Fourth Day: Sun and Moon 14 Fifth Day: Birds and Fish 15 Sixth Day: Land Animals, Reptiles, and Man 16 Self Test 1 21	
2.	Rock and Seed Experiment	23
	Self Test 2 32	
3.	God-Made Objects and Man-Made Objects	34
	God-Made Objects 35 Man-Made Objects 36 Materials in Man-Made Objects 38 Self Test 3 41	
	LIFEPAC Test Pull-out	

Authors:

Patty Terrell Horn, Ed.D. Aleda L. Craig

Editor:

Richard W. Wheeler, M.A.Ed.

Consulting Editor:

Harold Wengert, Ed.D.

Revision Editor:

Alan Christopherson, M.S.

Media Credits:

Page 4: © Ivan Nikulin, iStock, Thinkstock; **7:** © ALXR, iStock, Thinkstock **8:** © Shannon Keegan, iStock, Thinkstock; © Dmitry Merkushin, iStock, Thinkstock; **36:** © pialhovik, iStock, Thinkstock; **41:** © adekvat, iStock, Thinkstock.



804 N. 2nd Ave. E. Rock Rapids, IA 51246-1759

© MCMXCVI by Alpha Omega Publications, Inc. All rights reserved. LIFEPAC is a registered trademark of Alpha Omega Publications, Inc.

All trademarks and/or service marks referenced in this material are the property of their respective owners. Alpha Omega Publications, Inc. makes no claim of ownership to any trademarks and/or service marks other than their own and their affiliates, and makes no claim of affiliation to any companies whose trademarks may be listed in this material, other than their own.



God made all the living and nonliving things in our world. As you study this LIFEPAC®, you will learn what is living and what is nonliving. You will learn about the world God has made. You will see that what God has made is good.



Read these objectives. They will tell what you will be able to do when you have finished this LIFEPAC®.

You will be able to show nonliving **objects** and tell why they are nonliving.

- You will be able to show living objects and tell why they are 2. living.
- 3. You will be able to tell which objects are made by God.
- You will be able to tell which objects are man-made. 4.

New Words

These words will appear in boldface (darker print) the first time they are used.

blessed. Protected.

create (cre ate). To make something.

divide (di vide). To break into parts or pieces.

earth. The world (planet) we live on.

living (living). To be alive.

material (ma ter i al). What a thing is made from.

metal (met al). Something found in the ground that can be used to make things.

multiply (mul ti ply). To make more of the same.

nonliving (non living). Never alive.

object (ob ject). Something you can see or feel.

plastic (plas tic). A man-made material.

reptile (rep tile). A creeping or crawling animal.

separate (sep ar ate). To set apart from other parts.

wood. The material that comes from trees.

1. GOD MADE LIVING AND NONLIVING OBJECTS

The Bible is God's words written in a book. In the Bible, God tells us how our world began. God said that He made living and nonliving objects of our world.



Words to Study

blessed. Protected.

create (cre ate). To make something.

divide (di vide). To break into parts or pieces.

earth. The world (planet) we live on.

living (liv ing). To be alive.

multiply (mul ti ply). To make more of the same.

nonliving (non liv ing). Never alive.

object (ob ject). Something you can see or feel.

reptile (rep tile). A creeping or crawling animal.

separate (sep ar ate). To set apart from other parts.


Ask your teacher to say these words with you.



First and Second Day: Day, Night, and

Heaven

God **created** (or made) the heaven and the **earth**. He said, "Let there be light." And then, there was light. The light He called *daytime*.



He let the light shine. Then He let it get dark again. God called the darkness *nighttime*. That is what God made the first day.

In the beginning, all of the earth was filled with water. On the second day, God **separated** the water above the earth from the water below. He made the sky. He called the sky *heaven*.



1.1	Who created the earth?
1.2	What did He call the "light"?
1.3	What did He call the "darkness"?
1.4	What did God create on the first day?
	a b
1.5	What did God make on the second day?

Third Day: Earth and Sea

On the third day, God **divided** the land from the water. He called the water sea. God called the dry land earth. We use the word earth for the dry land.

The light, darkness, sky, sea, and earth are nonliving things. These objects do not need water, air, light, or food. These objects do not grow. They are not alive. They have never been alive.

God was very happy, but He was not done.



| He called the water sea.



| He called the dry land earth.


Third Day: Living Plants

God made the earth (land) grow grass, trees, and other plants.

He made the grass, trees, and other plants to grow from seeds.

To grow, plants need water, air, light, and food.

A living plant makes its food from the dirt of the earth and the air of the sky. A bean seed grows into a bean plant. Plants can make new plants from their seeds.



| Plants grow from seeds.



1.6	What two things did God rwere not alive?	make on the third day that
	a	b
1.7	What two things did God rwere living?	make on the third day that
	O.	b.



Try this!

These are things you need:

- bean seed
- earth (dirt)

- paper cup
- water

Follow	Follow these directions. Check the box when you have			
finishec	l each step:			
1 .	Write your name on the paper cup.			
2 .	Write the date on this blank:			
3 .	Fill the cup one-half full with the dirt.			
4.	Plant the seed in the dirt.			
5 .	Water the seed.			







Do these activities.

1.10	What four things do living objects need to have to grow?			
	a b			
	c d			
1.11	Why don't nonliving objects need air, water, light, and food?			
1.12	Look around your classroom. What objects do you see that are not alive? Talk to a friend and write down five objects that you both see that are not alive.			
	a b			
	c d			
	e			
	Teacher Check			


Fourth Day: Sun and Moon

God wanted light to shine on the earth all of the time. God made two big lights. These lights are called the sun and moon. He made the sun shine in the daytime. He made the moon shine at night. God also put the stars in the sky at night. The stars help the moon give light to the earth at night. Now we know when it is day and night. God did all of this on the fourth day.

The days help us tell time. We count days to make weeks, months, and years. The sun helps to make it summer, fall, winter, or spring.

Summer, fall, winter, and spring are called seasons (sea sons).





Moon



1.14	What two big lights did God make on the fourth day?			
	a	b		
1.15	Why did God make the stars?	?		
1.16	What helps us tell time by the	e weeks, months, and years?		

1.17 What are the four seasons?

a. _____

b. _____

C.

d.

1.18 What three nonliving objects did God create on the fourth day?

a. _____

b.

C. _____

Fifth Day: Birds and Fish

The earth was very quiet. On the fifth day, God created every kind of fish to fill the sea. He also made every kind of bird to fly in the air. God was very happy. He **blessed** the birds and the fish.

God told the birds and fish to **multiply** and fill the earth. Birds grew and made more birds. Fish grew and made more fish.

The birds and fish are living objects. To live, they need air, water, light, and food. Birds and fish are animals.

God created these animals for us. We have to take care of them for God. Birds and fish will always be on the earth, if we take care of the earth.



Sixth Day: Land Animals, Reptiles, and Man

On the sixth day, God made all kinds of animals, cattle, and **reptiles**. All of these things are living objects, too. To live, they need air, water, light, and food. They grow and have baby animals.



God was not finished. He wanted someone to rule over all life on earth, in the sky, and in the sea. So God made man.

Man would be in charge of the earth. God gave man everything he needed to grow.



Living Objects



1.19	What living objects did God create on the fifth day?		
	a	b	
1.20	What four things grow?	do these living obj	ects need in order to
	a	b	
	C		
1.21	What four living o		eate on the sixth day?
	a	b	
	C	d	
1.22	Who was the rule	er of the earth?	
	Write on the line	s below what God	did on these days.
1.23	fifth day		
1.24	sixth day		
1.25	seventh day		

SELF TEST 1

Each answer = 1 point

Write your answers in the blanks. Beside each day write the object that God created on that day. Use these words to fill in the blanks.

animals cattle day	earth man moon	night sea sky	fi	irds sh tars	sun reptiles	
1.01	First Day		a	day	b.	night
1.02	Second Day	/	a			
1.03	Third Day		a		b.	
1.04	Fourth Day		a		b.	
			C			
1.05	Fifth Day		a		b.	
1.06	Sixth Day		a		b.	
			C		d.	

Write the meaning for each of these words.

1.07	create
1.08	earth
1.09	separate

Use these words to write the right answers in the blanks. (Some words may be used more than once.)


air	food	God	heaven	man	moon
not alive	right	water	sun	light	

1.010	What is another name for the sky?			
1.011	What four things do living plants need to grow?			
	a	b		
	C	d		
1.012	Nonliving objects do not n they are	eed anything to grow because		
1.013	What two big lights did God create?			
	a	b		
1.014	What four things do the fis	sh, birds, animals, and man		
	a	b		
	C	d		

1.015 Who made the heaven, sea, earth, moon, and sun?









804 N. 2nd Ave. E. Rock Rapids, IA 51246-1759

800-622-3070 www.aop.com

