Simply Charlotte Mason presents

Print to Cursive Proverbs

by Sonya Shafer



Janer Bloser

Practice printing. Learn cursive. Gain wisdom.


Now it's easy to make the transition from print to cursive! With *Print to Cursive Proverbs*, your student can keep up printing skills while learning and practicing cursive—all centered around more than thirty wisdom verses in Proverbs (ESV).

Print to Cursive Proverbs will help your student

- Maintain good printing even while learning to write in cursive.
- Gain confidence by making the transition to cursive gently and gradually.
- Nourish the mind and heart with wisdom from the book of Proverbs.
- Accomplish meaningful copywork even while learning a new style of writing.
- Focus on best effort by copying from a beautiful model of penmanship.

The unique spiral-at-the-top design provides plenty of room for writing and accommodates both left- and right-handed writers.

Available in Zaner Bloser or D'Nealian style.



Print to Cursive Proverbs

(English Standard Version)

Janer Bloser

by Sonya Shafer Print to Cursive Proverbs, Zaner Bloser © 2012, Sonya Shafer

All rights reserved. No part of this work may be reproduced or distributed in any form by any means—graphic, electronic, or mechanical, including photocopying, recording, taping, or storing in information storage and retrieval systems—without written permission from the publisher.

If you are a parent, you may duplicate pages for yourself and students in your immediate household. Please do not duplicate for friends, relatives outside your immediate household, or classroom students.

Scripture quotations are from The Holy Bible, English Standard Version® (ESV®), copyright © 2001 by Crossway, a publishing ministry of Good News Publishers. Used by permission. All rights reserved.

Cover Design: John Shafer Cover Art: Pierre Auguste Renoir

ISBN 978-1-61634-189-3 (printed book) ISBN 978-1-61634-190-9 (electronic download)

Published and printed by Simply Charlotte Mason, LLC P. O. Box 892 Grayson, Georgia 30017-0892

How to Use

- 1. Copy the proverb to keep up your printing skills. Take your time and make your writing look just like the model in print.
- 2. Learn the new cursive letter, then copy the words from the proverb that use the cursive letters you know. As you learn more cursive letters, you'll be able to write more of the proverb in cursive.
- 3. Copy other cursive words for more practice using the letters you know. Copy beside or underneath the model in cursive, wherever you have enough room to do your best work.

If you need help, check the diagrams on page 4.

Simply Charlotte Mason. com

4

Do you see a

<u>man skillful in</u>


his work? He

will stand before

kings; he will not

stand before

obscure men.



Do you see a man **skillful in his** work? He **will** stand before **kings**; he will not stand before obscure men.

Proverbs 22:29

Practice writing a cursive i, then insert a cursive i in each of these words from the proverb. Notice how the i is connected to the w in will.

·	
1	
sk llful	
m hs	
will	
wll k ngs	

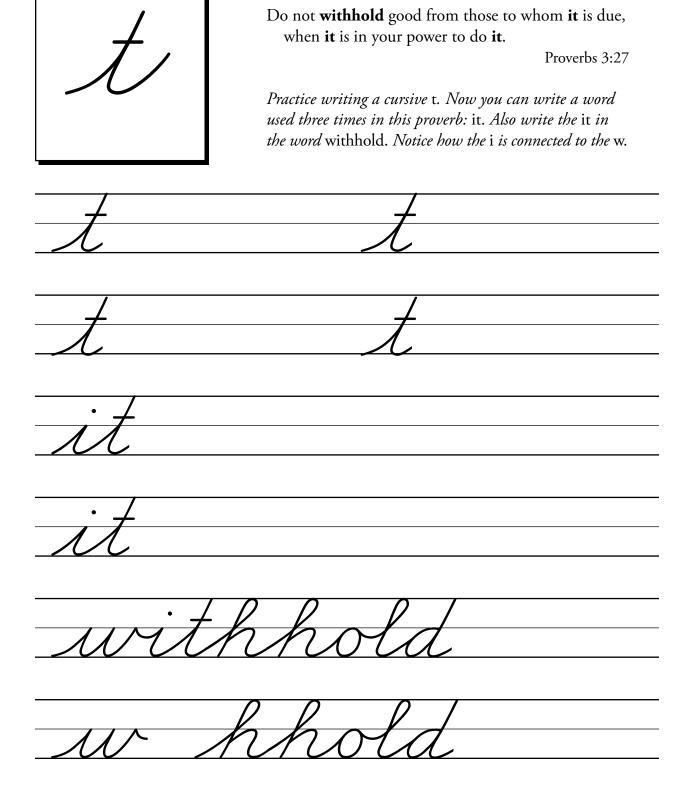
Do not withhold

good from those

to whom it is

due, when it is in

your power to



For the Lord


gives wisdom;

from his mouth

come knowledge

and

understanding.



For the Lord gives wisdom; from his **mouth** come knowledge and **understanding**.

Proverbs 2:6

Practice writing a cursive u, then insert a cursive u, i, or t where needed in these words from the proverb. Be sure to connect your letters to the surrounding ones.

M	M
M	M
mouth	
mo h	
	tanding
	and mg

The fear of the

Lord is the


beginning of

wisdom, and the

knowledge of the

Holy One is

insight.



The fear of the Lord is the beginning of **wisdom**, and the **knowledge** of the Holy One is **insight**.

Proverbs 9:10

Practice writing a cursive w, then insert a cursive w, i, or t where needed in these words from the proverb. Also look carefully at how the w is connected to its surrounding letters in the word knowledge.

\mathcal{M}
wisdom
saom
ms gh
\boldsymbol{o}
knowledge
_//V/WWXXXX


17

If one gives an

answer before

he hears, it is his

folly and shame.



If one gives an answer before he hears, **it is** his folly and shame.

Proverbs 18:13

Practice writing a cursive s, then write the two words from the proverb. Take your time and try to make the letters look just like the model. If you need more help, look at the diagrams on page 4.

		<u> </u>	
		1	
it			
is			
it	i IS		


· +
sit
suit
·
wits
its
tis
MS
· /
\mathcal{M}
•

A soft answer

turns away wrath,

but a harsh word

stirs up anger.



A soft answer turns away wrath, but a harsh word **stirs** up anger.

Proverbs 15:1

Practice writing a cursive x, then write the word from the proverb. Be sure to keep your pencil on the paper until you have finished all the letters in the word, then go back to dot the i.

<u></u>	N
<u></u>	1
stirs	
stirs	

SIT	
rut	
stir	
rust	_
wist	
SIL	
rust	
wist	