TABLE OF CONTENTS

Encouraging Interest

Help students to develop an understanding and appreciation for character education themes through reading stories. A list of picture books is included in this teacher resource.

Black Line Masters and Graphic Organizers

Encourage students to use the black line masters and graphic organizers to present information, reinforce important concepts and to extend opportunities for learning. The graphic organizers will help students focus on important ideas, or make direct comparisons.

Character Cards

Use the character cards provided as a springboard for discussions, role-playing or to sort according to different character traits shown. The teacher may also wish to enlarge the cards while photocopying and use them as a base for a good character bulletin board display.


Role-Playing


Role-playing offers an excellent opportunity for students to become sensitive to how others feel in different situations and to develop empathy. Be sure to introduce role-playing only after class members become familiar and comfortable with each other. In addition, set rules for role-playing to prevent inappropriate behavior. In order for students to get the most out of role-playing, include:


- · an enactment of the scenario presented
- a discussion and analysis of the scenario presented
- · further role-playing of alternatives
- drawing conclusions regarding the scenario presented

| 7 | |
|-------------------------|---------------------------------------|
| Self-Esteem/Pridepage 2 | Thinking About Good Character page 64 |
| Compassionpage 14 | Good Character Diary page 65 |
| Courtesy page 19 | Good Character Song page 69 |
| Responsibilitypage 31 | Black Line Masters page 70 |
| Fairnesspage 39 | Student Awards page 74 |
| Citizenshippage 49 | Rubricspage 78 |
| Brain Stretchpage 55 | Character Education Book List page 79 |
| Character Cardspage 56 | How Am I Doing?page 80 |
| Word Cardspage 61 | |

MY FEELINGS







OUR COMMUNITY WORKERS

| | | | |
|---------------|------|-------------|-----|
| aw a picture. | | | |
| | | | Ì |
| | | | |
| | | | k |
| | | | j |
| | | | |
| | | | |
| | | | |
| | | | k |
| | | | |
| | | | |
| | | | |
| | | | |
| | | | 4 |
| | | | 1 |
| | | | - 1 |
| | | | |
| | | | 7 |