



CONSONANT DIGRAPHS, SOFT C AND G LANGUAGE ARTS 103

	Introduction 1		
1.	Part One	Making Plural Words 12 Self Test 1 13	2
2.	Part Two		14
_ `	Sentences 14 Rhyming Words 15 Possessive Words 19	Soft c 21 Self Test 2 23	
3.	Part Three		24
	Tell the Story 24 Compound Words 25 Syllables 27 Follow Directions 28	Soft g 29 More Plural Words 30 Writing More Sentences 31 Self Test 3 32	
	Test Pullout		



804 N. 2nd Ave. E. Rock Rapids, IA 51246-1759

© 2019 Glynlyon, Inc. All rights reserved.

Author:

Margaret E. Davies, B.S.

Editor

Mary Ellen Quint, M.A.

Consulting Editor:

Rudolph Moore, Ph.D.

Revision Editor:

Alan Christopherson, M.S.

Media Credits:

Page 1: ©Vanda Grigorovic, Hemera, Thinkstock;

3: ©Kudryashka, iStock, Thinkstock;

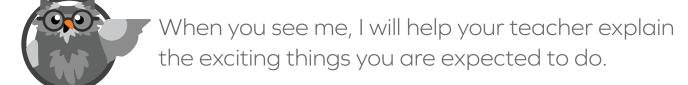
6: © blueringmedia, iStock, Thinkstock;

24: © Sudowoodo, iStock, Thinkstock;

LP3: ©final09, iStock, Thinkstock.

Learn with our friends!







When you do actions with me, you will learn how to write, draw, match words, read, and much more.



You and I will learn about matching words, listening, drawing, and other fun things in your lessons.



Follow me and I will show you new, exciting truths that will help you learn and understand what you study. Let's learn!

CONSONANT

In this workbook, you will learn more about words and sentences.

You will learn about contractions, compound words, and words that show that something belongs to someone.

Objectives

Read these objectives. They will tell what you will be able to do when you have finished this workbook.

- I will learn about syllables. 1.
- I will learn about consonant digraphs.
- 3. I will spell and write words.
- 4. I will learn about contractions.
- 5. I will learn about possessive words.
- I will learn about compound words. 6.
- 7. I will learn about plural words.

Write your no	ame.		

1. PART ONE



Consonant Digraphs



Read these words with your teacher.

soft th		hard t	h
three	with	the	bathe
third	bath	thee	mother
thirty	math	this	father
thing	hath	that	other
think	path	then	brother
thank	moth	them	gather
thirsty	Beth	they	rather
thick	Seth	those	bother
thumb	north	these	wither



Circle the *th* sounds.


three	sick	bath
then	fun	path
their	this	mop
toys	that	wet
sun	think	moth
than	thank	with













Listen to the *wh* sound.

wh

what	white	whirl	wheel
when	while	whisk	whistle
where	whale	whiz	whisker
why	whiff	wheat	whimper
which	whip	whirl	whisper



These words have the *h* sound for *wh*.

whose who'll whole who



Listen to the *sh* sound. Write *sh*.







mail .


Listen to the *sh* sound.

sh

shoe	washer	dish
shop	dasher	fish
show	ashes	wish
shin		wash
shirt	Russia	push
		ash
	session	cash
sure	emotion	rush
sugar	caution	splash
	shop show shin shirt	shop dasher show ashes shin shirt Russia session sure emotion



Listen to the *ch* sound. Circle pictures with the *ch* sound.





Listen to the *ch* sound.

	ch		tch
chin	cheek	rich	catch
chill	cheese	such	match
chap	chest	much	hatch
chop	check	which	scratch
chair	chalk	touch	watch
chain	chew	pouch	ditch
change	chase	lunch	hitch
cherry	chimp	bunch	pitch

Write four small letters	5.	
Write four capital letters.		
Write two words.		
Write two names.		
Write a sentence.		



Match the rhyming words.

hot)	Mom
Tom)	rock
lock)	got
fox		pod
sod	•	box



Write rhyming words. Read the words.

od	ot

Can you think of more words?



Write them in your writing tablet.

Learning about Seven and Eight

You can say 7 and 8.

Now you can read the words for **7—seven** and **8—eight**.





seven blue 🗆s
eight black \scales
six brown Os
eight purple []s

Contractions




Read this page with your teacher.

Making Contractions

A **contraction** is a word made by putting two words together and by leaving out some letters. It is a shorter way to say some words.

This mark is an apostrophe.

It tells you that some letters have been left out.







Read the contractions with your teacher.

lam	ľm	l will	['
is not	isn't	cannot	can't
do not	don't	did not	didn't

Read these sentences.

I'm hot.

I'll go.

That isn't his ball.

I can't go.





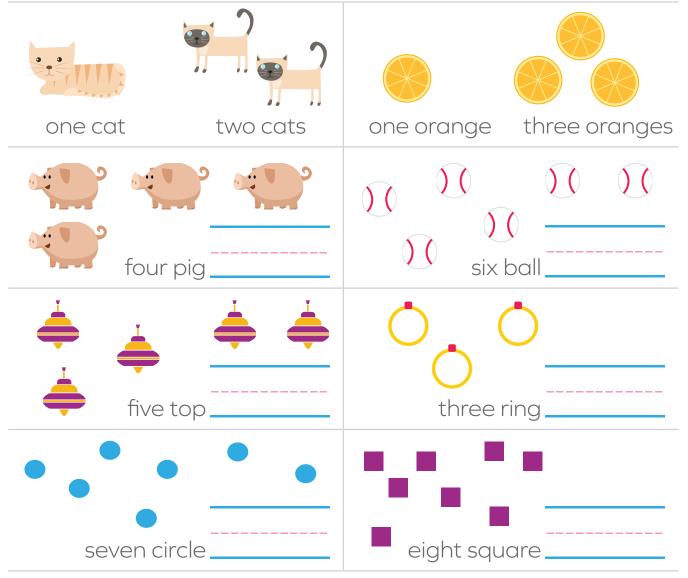
Write sentences with contractions in your writing tablet.

Making Plural Words

Plural words mean "more than one."



Write /s/. Read the words.





Before you take the Self Test, study what you have read and done. The Self Test will check what you remember.

SELF TEST 1

Each answer = 1 point

Write the letters ch, sh, wh, or th.





Write ., ?, or !.

What is this _____

Match the contractions.

- lam
- I will

- **4** |'||
- **√** I'm

Write the plural words.

one cake

two

one train

three





