



HISTORY & GEOGRAPHY

YOU BELONG TO FAMILIES

HISTORY & GEOGRAPHY 105

Introduction |1 Morning......2 Walking to the Library |8 Getting Ready |2 Learning about Maps 16 Self Test 1 |11 Being a Part of a Team 12 2. Being a Good Learner | 20 Teamwork |14 How Rules Can Help You | 16 Self Test 2 |22 The Neighborhood Family23 3. Neighborhood Activities | 28 Neighborhood Helpers |24 Stores in the Neighborhood |26 Self Test 3 |32 Test | Pullout



804 N. 2nd Ave. E. Rock Rapids, IA 51246-1759

© 2019 Glynlyon, Inc. All rights reserved.

Author:

Kathleen McNaughton

Editor:

Mary Ellen Quint, M.A.

Consulting Editor:

Howard Stitt, Th.M., Ed.D.

Revision Editor:

Alan Christopherson, M.S.

Media Credits:

Page 6, 27, LP3: © Aleksandr Durnov, Getty Images.

Learn with our friends!





When you see me, I will help your teacher explain the exciting things you are expected to do.



When you do actions with me, you will learn how to write, draw, match words, read, and much more.




You and I will learn about matching words, listening, drawing, and other fun things in your lessons.



Follow me and I will show you new, exciting truths that will help you learn and understand what you study.

Let's learn!

YOU BELONG TO FAMILIES



Objectives

Read these objectives. They will tell what you will be able to do when you have finished this workbook.

- I can tell about places in my neighborhood.
- I can tell about being a part of a team.
- I can tell about the community.

1. MORNING

Morning is here already. My clock says, "Wake up!" I hear Mother calling. I must get ready for the day.



Getting Ready

The first thing I do is open the curtains.


What kind of day is today?

The weather helps me know what to wear.

Mother calls, "Breakfast is ready."


A good breakfast is important.

It will give me energy to work and play.






Write 1, 2, and 3 to show what happens first, second, and third.






Match the clothes to the weather.








Color the picture of the person who had a good breakfast.







Draw what you had for breakfast.



Circle yes or no.


Did you have a good breakfast?

yes

no



Color the picture and talk about it.



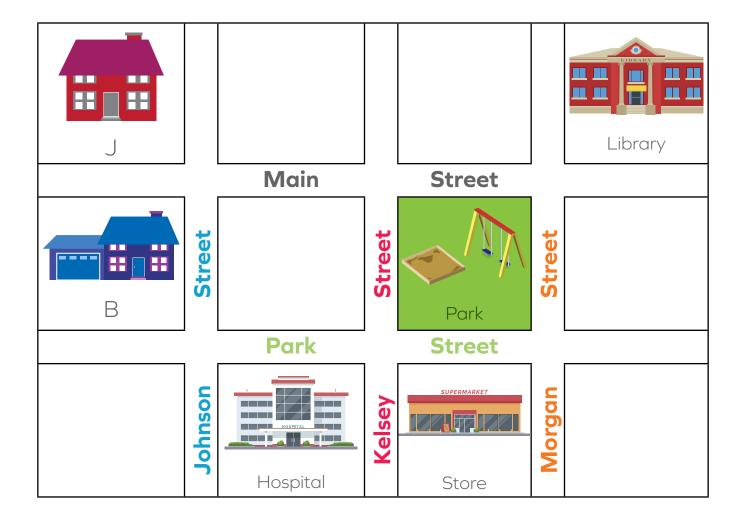


Plan a good breakfast. Tell why it is good for you.

Learning about Maps

Here comes my friend, Jimmy. Jimmy and I walk to the library.

This picture is a map. It shows where the library is.



Can you find Jimmy's house? Can you find Bobby's house? Where is the library?



Draw a map of your neighborhood.

Show where your house is.

Show your neighbor's house.

Show other places by your house.

Remember: A map is a picture that shows how something looks from above.

Walking to the Library

"I'm all ready, Jimmy.

Let's go!" says Bobby.

"We can walk through the park today.

Maybe we'll see Police Officer Lopez."



Bobby and Jimmy are careful crossing streets.

They look both ways.

Then they walk across the street.

At the stoplight, they wait for the light to say "walk."



Write the answers to these questions in your writing tablet.

What is your name?

Do you like to go to the library?


What is the name of your favorite book?

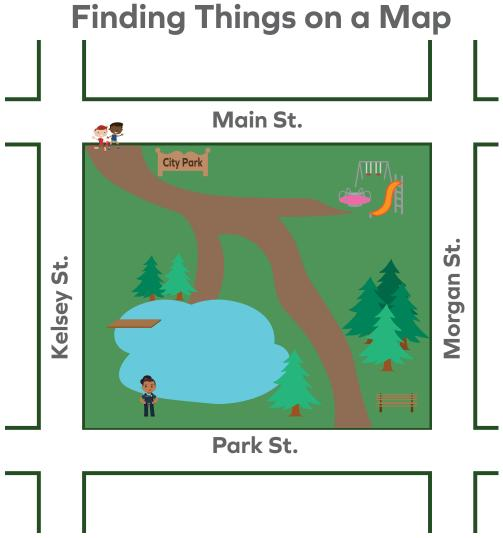
How old are you?

What grade are you in?



In your writing tablet, tell about your favorite book.







Listen and do.



Draw a red line from Bobby and Jimmy to Police Officer Lopez.



Before you take the Self Test, study what you have read and done. The Self Test will check what you remember.

SELF TEST 1

Each answer = 1 point

Circle yes or no.

It's important to eat a good breakfast.

yes no

A good breakfast makes you sleepy.

yes no

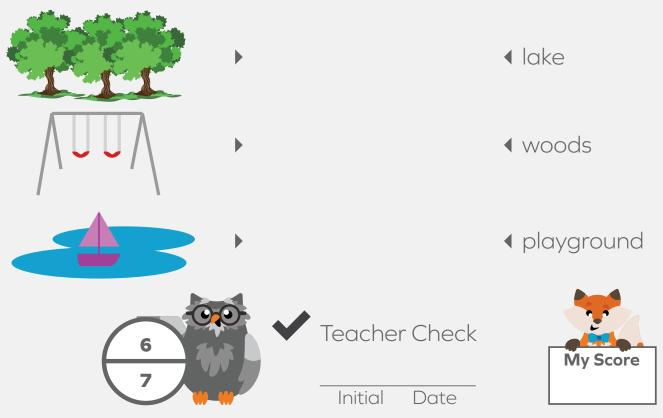
Maps tell us how to get from place to place.

yes no

You should run to cross the street in a hurry.

yes no

Match the picture with its name.







804 N. 2nd Ave. E. Rock Rapids, IA 51246-1759

877-878-8045 www.calverteducation.com

CH0105 - Jun '19 Printing

