SPECTRUM® Reading





Focused Practice for Reading Comprehension

- Letters and sounds
- Word recognition
 - Integration of knowledge and ideas
 - Key ideas and details
 - Answer key


The Alphabet

Aa	Bb	R	Cc	Charles and Charle
Dd	Ee		Ff	Sal my
Gg	Hh		Ii	
Jj	Kk		LI	
Mm	Nn		00	
Pр	Qq		Rr	A
Ss	Tt		Uu	
Vv	Ww		Xx	
Yy		Zz		

Directions: Say each letter and the picture next to it aloud.


Home Practice: Review the alphabet and practice together any letter that may be especially hard for your child to say, remember, or learn.

Same and Different



Directions: In each row, put an **X** on the object that is a different color than the others. **Home Practice:** Point to an object in each row. Ask your child to find or name an object in the room that is the same color.


Colors



green yellow



orange red



purple brown

blue

black

Directions: Have students point to each color and then to each color name.

Home Practice: Ask your child to find something else in the room that matches each color.

Match the Picture


Matt blows a bubble with his gum.








Tia and Erik painted a rainbow together.








Directions: Read the sentence in the box aloud. Have students circle the picture that matches the sentence. **Home Practice:** Ask your child to tell a story about each series of pictures.

Match the Picture

Mama Duck is mad at Baby Duck.

Mama Duck loves Baby Duck.

Mama Duck cannot find Baby Duck.



Ana takes a bath.

Ana breaks the dishes.


Ana washes the dishes.



Directions: Read the sentences in the box aloud. Have students circle the sentence that matches the picture below it. **Home Practice:** Ask your child to choose one of the sentences that he or she did not circle and draw a picture to illustrate it. Spectrum Reading Kindergarten

Classifying





Directions: Circle the objects that go together in each box.

Home Practice: Have your child tell you how the objects that go together are related.

Matching Words

top	cap	top	top				
cap	cap	pig	cap				
pig	top	pig	pig				
egg	egg	egg	top				
cub	cap	cub	cub				

Directions: Circle the words that match the first word.

Home Practice: Have your child point to other words in the workbook that match.

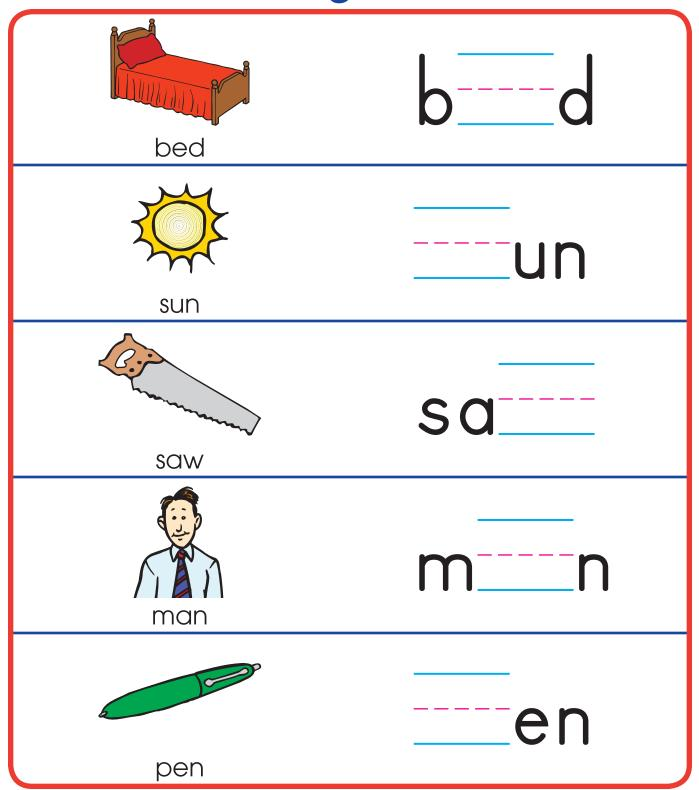
Matching Words

do	do	you	do
you	the	you	do
smell	do	smell	smell
the	the	you	the
cake	cake	smell	cake

Directions: Circle the words that match the first word.

Home Practice: Have your child point to other words in the workbook that match.

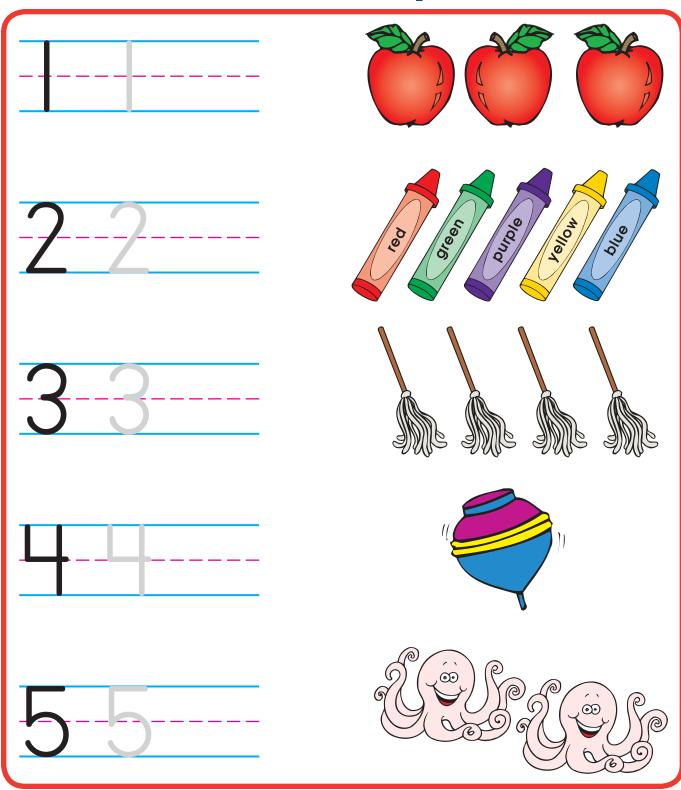
Missing Letters



Directions: Write the missing letter in each word.

Home Practice: Have your child name the letters in each word.

How Many?



Directions: Trace each numeral and then write it. Then, draw a line from the numeral to the picture set it represents. **Home Practice:** Ask your child to name the objects and count each set aloud.