Kindergarten Math Math Confidence Student Workbook

KATE SNOW

PHOTOCOPYING AND DISTRIBUTION POLICY

The illustrations and all other content in this book are copyrighted material owned by Well-Trained Mind Press. Please do not reproduce any part on email lists or websites.

For families: You may make as many photocopies of the Practice Pages as you need for use WITHIN YOUR OWN FAMILY ONLY. Photocopying the pages so that the book can then be resold is a violation of copyright.

Schools and co-ops MAY NOT PHOTOCOPY any portion of this book. Schools and co-ops may purchase a license that allows school and co-op duplication. For more information, please contact Well-Trained Mind Press: email support@welltrainedmind.com; phone 1.877.322.3445.

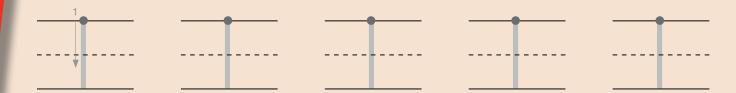
No part of this work may be reproduced or transmitted in any form or by any means, electronic or mechanical, including photocopying and recording, or by any information storage or retrieval system without prior written permission of the copyright owner unless such copying is expressly permitted by federal copyright law, or unless it complies with the Photocopying and Distribution Policy above.

Address requests for permissions to make copies to: support@welltrainedmind.com © 2020 Well-Trained Mind Press All rights reserved.

Table of Contents

Unit 1: Numbers to 10	1
Unit 2: Shapes	17
Unit 3: Directions and Patterns	33
Unit 4: Comparing Numbers to 10	41
Unit 5: Addition	57
Unit 6: Numbers to 20	69
Unit 7: Measurement	81
Unit 8: Subtraction	89
Unit 9: Numbers to 100	101
Unit 10: Time	113

This Student Workbook is only one component of Kindergarten Math with Confidence, and it is not meant to be used as a stand-alone workbook. The hands-on teaching activities in the Instructor's Guide are an essential part of the program.



Circle the 1s.





Lesson 1.1



Circle the pairs.



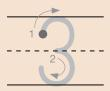


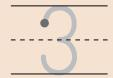





















Match.





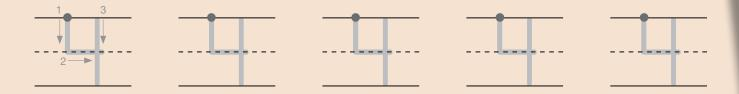









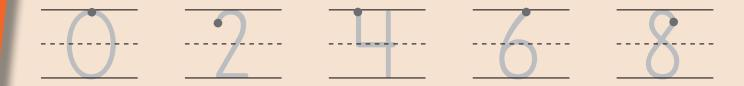
Lesson 1.3




Draw 4 balls in each box.



4 Lesson 1.4



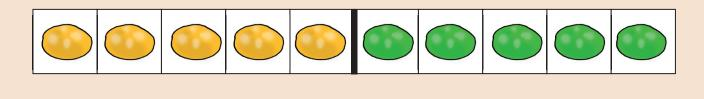
Use pattern blocks to cover each outline.



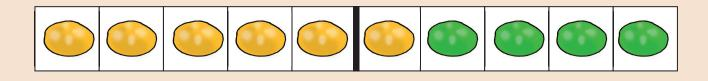
Lesson 7.3 27



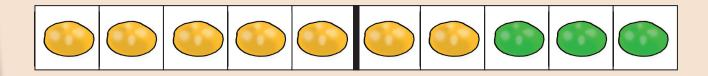
Complete.



5 and _____ make 10.



6 and _____ make 10.




7 and _____ make 10.

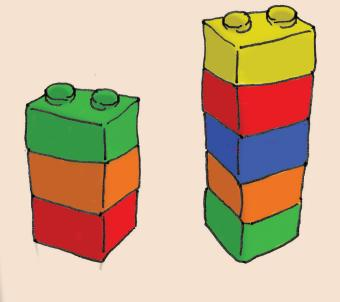
Lesson 9.1 33




Circle the group that has fewer.





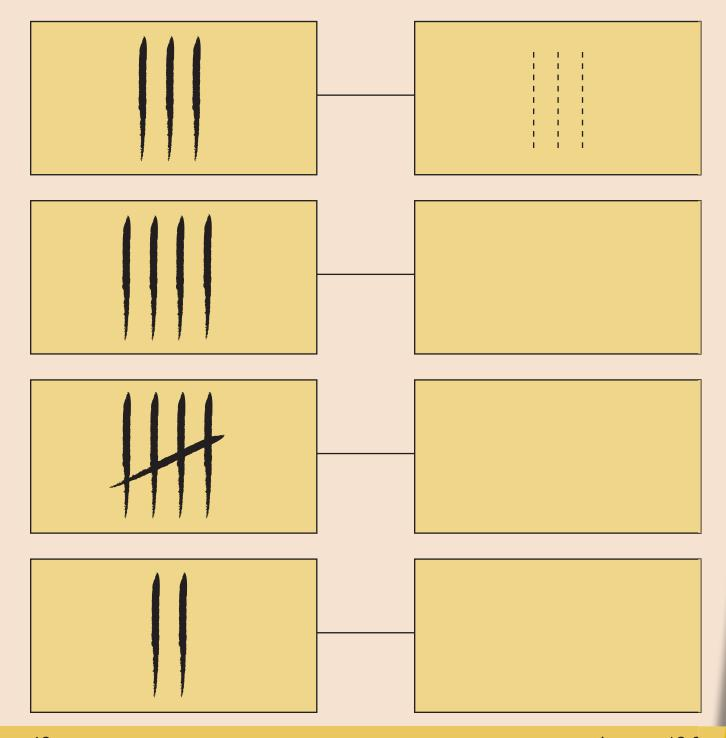




Lesson 12.1 45



Draw an equal amount of tallies.



46

Lesson 12.2

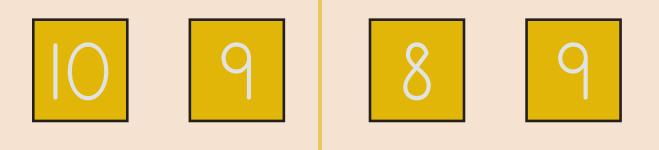
Trace. Circle the ten-frame that has more. 4 × × 4 × 4 × × 4 × × × × ~~~~

Lesson 12.3 47



Circle the number that is greater.





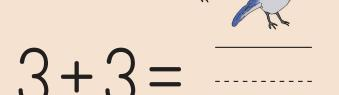



Solve.
















8 6 9 5

Draw fourteen circles.

Draw twenty Xs.

72

Lesson 18.4






3

2

Complete.

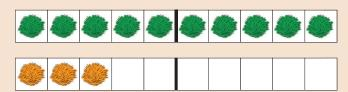




10 and 6 make

10 and 9 make





10 and 1 make

10 and 3 make



Draw something that's heavy.

Draw something that's light.

86












Write how many. Each bag has 10 cookies.

































. - - - - - - - -

Lesson 27.3 107

31 32 33 34 35

Fill in the missing dates.

May

Sunday	Monday	Tuesday	Wednesday	Thursday	Friday	Saturday
				2	3	
5	6	7	8	9		
	13	<u> </u>	15	16	17	18
19	20		22	23	24	25
26	27	28	29		31	

Lesson 29.3 115