| Name: | |
|-------|---|
| nume. | - |

Date:


ASSESSMENT GUIDE CUMULATIVE ASSESSMENT 1




Short Answer Questions


(Questions I to 6: 2 points each)

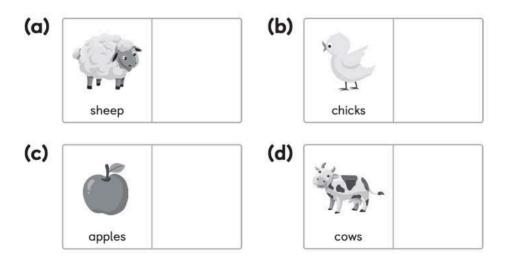
I. Count. Circle the correct numbers.





5. Count and write.





© 2022 Marshall Cavendish Education Pte Ltd

Arrange the towers in order. How did you do it?

Observations: (Tick all that apply.)



Student could place the towers in this order: 5, 6, 7.




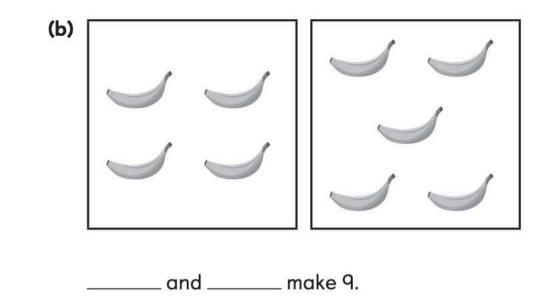
Student could place the towers in this order: 7, 6, 5.



Student was unable to put the towers in order.


Student's explanation:



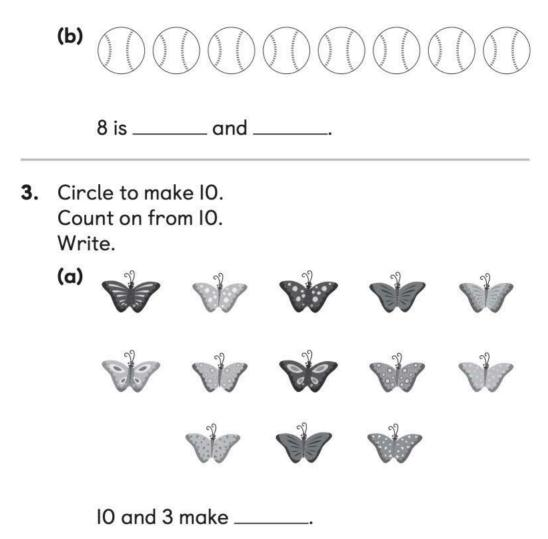


2. Use two colors to make two parts. Write the numbers.

(a)



6 is _____ and



| Write "II,,,,,,,, | | | | | | | | | |
|--|---|----|----|----|----|----|----|----|--|
| ,,, 20" on the board. | | | | | | | | | |
| Write the number, II, on your paper. Now, write all the numbers from II to 20 in order. Then, read the numbers in order. | | | | | | | | | |
| Observations: (Check all that apply.) | | | | | | | | | |
| | Student could write the numbers correctly (Circle all that apply.) | | | | | | | | |
| | 12 | 13 | 14 | 15 | 16 | 17 | 18 | 19 | |
| | Student could write the numbers in order. | | | | | | | | |
| | Student could read the numbers correctly. (Circle all that apply.) | | | | | | | | |
| | 12 | 13 | 14 | 15 | 16 | 17 | 18 | 19 | |
| Show 17 with the cubes. Now, take this number apart to show a group of ten and extra ones. Complete the sentence: 17 is and | | | | | | | | | |
| | - | | | | | | | | |